D131-17

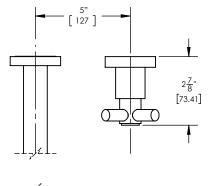
PRODUCT FEATURES

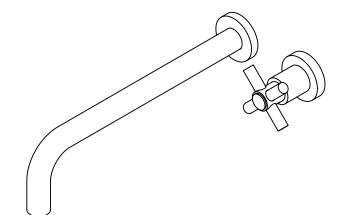
- Style: Contemporary
- Collection: Basic
- Temperature Controlled By Handles Cross Tubular Handle

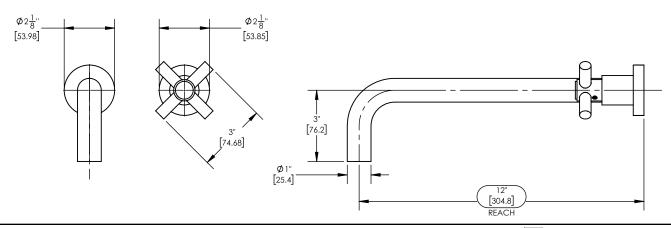
TECHNICAL DETAILS

ADA Compliance: No Drain Assembly Material: Brass Fitting Hole Diameter: 1 1/8" Number of Holes: Two Hole Number of Handles: One Handle Turn Angle: Quarter Turn Spout Reach: 12" Installation Type: Wall Mounted Primary Material: Brass Valve Material: Ceramic Flow Restriction: 1.2 gpm Water Pressure Maximum: 85 PSI Water Pressure Minimum: 20 PSI Water Pressure Recommended: 60 PSI

PRODUCT DIMENSIONS







www. phylrich.com

1261 Logan Avenue, Costa Mesa, California 92626. Phone: 714.361.4800 Fax: 714.617.3120

CODES & STANDARDS ASME A112.181/ CSA B1251, ASME 112.18.2/ CSA B125.2, ANSI NSF, CEC

WARRANTY

Mechanical Warranty: 10 Years from date of purchase. Finish Warranty: See catalog for further information.