

## 80001246



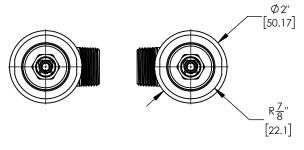
## PRODUCT FEATURES

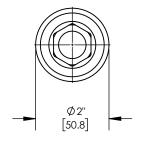
- Male 1/2" NPT inlets and outlets
- Factory temperature setting = 100°F (38°C)
- Temperature range = 52° to 118°F (11°-48°C)
- Temperature hot supply = 149° to 180°F (65°-82°C)
- Temperature cold supply = 50° to 72°F (10°-22°C)
  Temperature stability = ±32°F (0°C)

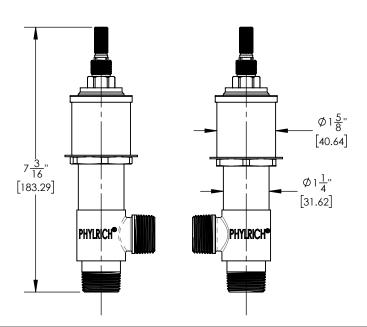
## ■ TECHNICAL DETAILS

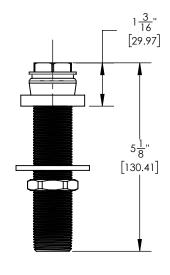
ADA Compliance: No Primary Material: Brass

## PRODUCT DIMENSIONS









www. phylrich.com

1261 Logan Avenue, Costa Mesa, California 92626.

Phone: 714.361.4800 Fax: 714.617.3120

CODES & STANDARDS

