370-56-10





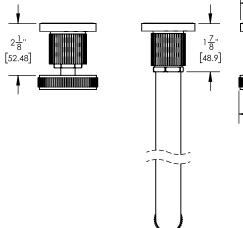
## PRODUCT FEATURES

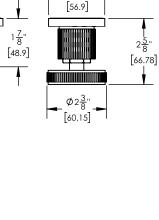
- Style: Contemporary
- Collection: Dustrie
- Temperature Controlled By Handles Cross Handles

## TECHNICAL DETAILS

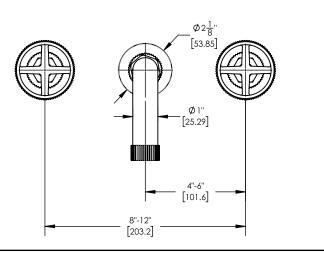
ADA Compliance: No Drain Assembly Material: Brass Fitting Hole Diameter: 1 1/8" Number of Holes: Three Hole Number of Handles: Two Handle Turn Angle: Quarter Turn Spout Reach:10" Installation Type: Wall Mounted Primary Material: Brass Valve Material: Ceramic Flow Restriction: Full Flow Water Pressure Maximum: 85 PSI Water Pressure Minimum: 20 PSI Water Pressure Recommended: 60 PSI

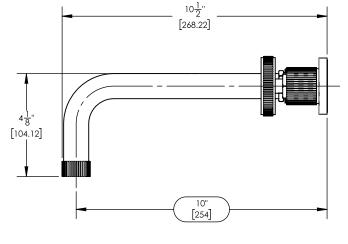
## PRODUCT DIMENSIONS





d 2.





UPC **CODES & STANDARDS** ASME A112.181/ CSA B1251, ASME 112.18.2/ CSA B125.2, ANSI NSF, CEC

## WARRANTY

Mechanical Warranty: 10 Years from date of purchase. Finish Warranty: See catalog for further information.

Rev-

www. phylrich.com