


Defining Luxury Since 1959

Shower Trim 4-183



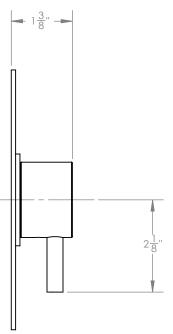
TECHNICAL DETAILS

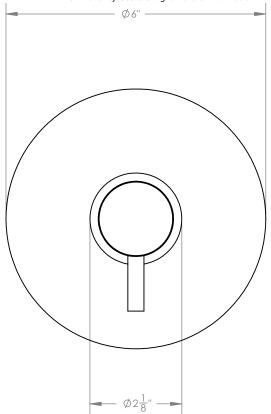
ADA Compliance: Yes Access Hole Diameter: 5" Handle Turn Angle: 115° Installation Type: Wall Mounted Primary Material: Brass Valve Material: Ceramic

PRODUCT FEATURES

- Style: Contemporary
- Collection: Basic II
- Temperature Controlled By Pressure Balance
- Lever Handle, Round Plate







CODES & STANDARDS

ASME A112.181/ CSA B1251, ASME 112.18.2/ CSA B125.2, ANSI NSF, CEC,